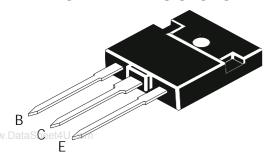


Continental Device India Limited

An IS/ISO 9002 and IECQ Certified Manufacturer



NPN POWER TRANSISTORS



BU508F, BU508AF, BU508DF

TO- 3P Fully Isolated Plastic Package

Fast Switching, High Voltage Devices for use in Horizontal Deflection Circuits of Colour TV

ABSOLUTE MAXIMUM RATINGS

DESCRIPTION	SYMBOL	VALUE	UNIT
Collector -Emitter Voltage	V_{CES}	1500	V
Collector -Emitter Voltage	V_{CEO}	V _{CEO} 700	
Emitter Base Voltage	V_{EBO}	5	V
Collector Current	Ic	I _C 8	
Collector Peak Current	I _{CM}	15	
Total Power Dissipation upto T _a =25° C		34	W
T _c =25° C		60	
Storage Temperature Range	T_{stg}	- 65 to +150	°C
Max Operating Junction Temperature	T_j	T _j 150	

THERMAL RESISTANCE

Thermal Resistance Junction - Case	R _{th (j-c)}	2.08	°C/W
------------------------------------	-----------------------	------	------

ELECTRICAL CHARACTERISTICS (T_C=25°C unless specified otherwise)

DESCRIPTION	SYMBOL	TEST CONDITIONS	MIN	TYP	MAX	UNIT
Collector Cut off Current	I _{CES}	$V_{CE}=V_{CES}, V_{BE}=0$			1.0	mA
Collector Emitter Sustaining Voltage	V _{CEO (sus)} *	$I_B = 0, I_C = 100 \text{mA}$	700			V
Emitter Base Voltage	V_{EBO}	$I_E=10$ mA, $I_C=0$	5.0			V
		BU508F, AF				
Emitter Cut-off Current	I _{EBO}	$V_{EB}=5V$, $I_{C}=0$			300	mA
		BU508DF				
DC Current Gain	h _{FE}	$I_C=4.5A, V_{CE}=5V$	2.25			
Diode forward Voltage	V_{F}	I _F =4.0A			2.0	V
		BU508DF				
Collector Emitter Saturation Voltage	V _{CE(sat)} *	I _C =4.5A, I _B =2.0A			1.0	V
		BU508AF, DF				
		I _C =4.5A, I _B =2.0A	1		5.0	V
		BU508F				
Base Emitter Saturation Voltage	V _{BE(sat)} *	I _C =4.5A, I _B =2.0A			1.5	V

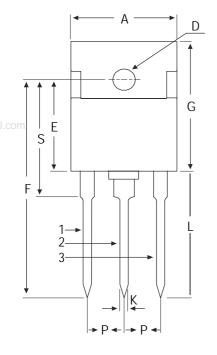
SWITCHING TIME

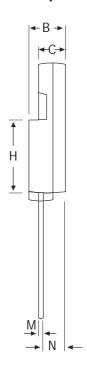
Storage Time	t _s	I _C =4.5A,h _{FE} =2.5,V _{CC} =140V	7.0	μs
Fall Time	t_f	$L_C=0.9$ mH, $L_B=3$ μ H	0.5	μs

^{*} Pulse test: Pulse Duration ≤300ms , Duty cycle ≤ 1.5%.

TO- 3P Fully Isolated Plastic Package

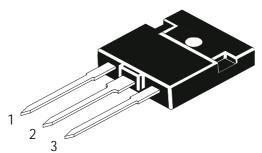
TO-3P (TO-218) Plastic Package





DIM	MIN	MAX
Α	15.80	16.40
В	5.20	5.70
С	3.80	4.20
D	Ø 3.30	Ø 3.60
E	14.50	15.10
F	33.25	36.75
G	20.75	21.25
Н	11.50	12.25
K	1.00	1.30
L	18.75	21.65
М	0.40	0.60
N	3.15	3.45
Р	5.21	5.72
S	18.75	19.25

All diminsions in mm.



Pin Configuration

- 1. Base
- 2. Collector
- 3. Emitter

Packing Detail

PACKAGE	STANDARDPACK		INNER CARTON BOX		OUTER CARTON BOX		
	Details	Net Weight /Qty	Size	Qty	Size	Qty	Gr Wt
TO-3P	100 pcs/polybag	628 gm/100 pcs	3" x 7.5" x 7.5"	0.3K	17" x 15" x 13.5"	4.8K	42 kgs

Notes

BU508F, BU508AF, BU508DF

TO- 3P Fully Isolated Plastic Package

ww.DataSheet4U.com

Disclaimer

The product information and the selection guides facilitate selection of the CDIL's Discrete Semiconductor Device(s) best suited for application in your product(s) as per your requirement. It is recommended that you completely review our Data Sheet(s) so as to confirm that the Device(s) meet functionality parameters for your application. The information furnished in the Data Sheet and on the CDIL Web Site/CD is believed to be accurate and reliable. CDIL however, does not assume responsibility for inaccuracies or incomplete information. Furthermore, CDIL does not assume liability whatsoever, arising out of the application or use of any CDIL product; neither does it convey any license under its patent rights nor rights of others. These products are not designed for use in life saving/support appliances or systems. CDIL customers selling these products (either as individual Discrete Semiconductor Devices or incorporated in their end products), in any life saving/support appliances or systems or applications do so at their own risk and CDIL will not be responsible for any damages resulting from such sale(s).

CDIL strives for continuous improvement and reserves the right to change the specifications of its products without prior notice.



CDIL is a registered Trademark of
Continental Device India Limited
C-120 Naraina Industrial Area, New Delhi 110 028, India.
Telephone + 91-11-579 6150 Fax + 91-11-579 9569, 579 5290
e-mail sales@cdil.com www.cdil.com

BU508F_BU508DFRev230202E