

Cree® P4 LED CP41B-RDS/ADS CP41B-RFS/AFS CP41B-RHS/AHS



PRODUCT DESCRIPTION

This revolutionary package design allows the lighting designer to reduce the number of LEDs required and provide a more uniform and unique illuminated appearance than with other LED solutions.

This is possible through the efficient optical-package design and high-current capabilities. The low-profile package can be easily coupled with reflectors or lenses to efficiently distribute light and provide the desired lit appearance. This product family employs green and blue LED materials, which allows designers to match the color of many lighting applications such as vehicle signal lamps and amusement lighting.

FEATURES

- Size (mm): 7.6 x 7.6
- Color and Typical Dominant Wavelength: Red (628nm) Amber(591nm)
- Luminous Flux (mlm)

CP41B-RDS:(4400-11000) CP41B-RFS:(4400-11000) CP41B-RHS:(4400-13200) CP41B-ADS:(4400-11000) CP41B-AFS:(5500-13200) CP41B-AHS:(5500-13200)

- Lead Free
- RoHS Compliant

APPLICATIONS

- Channel Letter
- Amusement



ABSOLUTE MAXIMUM RATINGS $(T_A = 25^{\circ}C)$

Items	Symbol	Absolute Maximum Rating	Unit		
		Red/Amber			
Forward Current	$I_{_{\rm F}}$	70 Note1	mA		
Peak Forward Current Note2	$I_{_{FP}}$	200	mA		
Reverse Voltage	$V_{_{\mathrm{R}}}$	5	V		
Power Dissipation	$P_{_{D}}$	210	mW		
Operation Temperature	T _{opr}	-40 ~ +100	°C		
Storage Temperature	T_{stg}	-40 ~ +100	°C		
Lead Soldering Temperature	T_{sol}	Max. 260°C for 5 sec. max. (3 mm from the base of the epoxy bulb)			
Electrostatic Discharge Classification (MIL-STD-883E)	ESD	Class 2			

Note:

- 1. A heat sink is recommended if the device is operated at ambient temperatures higher than 25°C.
- 2. Pulse width ≤ 0.1 msec, duty $\leq 1/10$.

TYPICAL ELECTRICAL & OPTICAL CHARACTERISTICS $(T_A = 25^{\circ}C)$

Characteristics	Color		Symbol	Condition	Unit	Minimum	Typical	Maximum						
Forward Voltage		Red/Amber	V _F	I _F = 70 mA	V		2.5	3.0						
Reverse Current		Red/Amber	I_R	$V_R = 5 V$	μΑ			100						
Daminant Wayalanath		Red	$\lambda_{_{D}}$	$I_F = 70 \text{ mA}$	nm	620	628	637						
Dominant Wavelength		Amber	$\lambda_{_{D}}$	$I_F = 70 \text{ mA}$	nm	584	591	599						
		CP41B-RDS (40 degree)	$\Phi_{\rm v}$	$I_F = 70 \text{ mA}$	mlm	4400	7000							
	Red	CP41B-RFS (70 degree)	Φ_{v}	$I_F = 70 \text{ mA}$	mlm	4400	7500							
Luminous Flux								CP41B-RHS (100 degree)	$\Phi_{\rm v}$	$I_F = 70 \text{ mA}$	mlm	4400	8000	
Lummous mux		CP41B-ADS (40 degree)	Ф,	$I_F = 70 \text{ mA}$	mlm	4400	6500							
	Amber	CP41B-AFS (70 degree)	Ф,	$I_F = 70 \text{ mA}$	mlm	5500	7500							
		CP41B-AHS (100 degree)	Φ_{v}	$I_F = 70 \text{ mA}$	mlm	5500	8000							
	CP41B-RDS/ADS		2θ1/2	$I_F = 70 \text{ mA}$	deg		40							
50% Power Angle		CP41B-RFS/AFS	201/2	$I_F = 70 \text{ mA}$	deg		70							
		CP41B-RHS/AHS	201/2	$I_F = 70 \text{ mA}$	deg		100							



FLUX BIN LIMIT ($I_F = 70 \text{ mA}$)

Red

CP41B-RDS/RFS (40/70 degree)

Bin Code	Min.(mlm)	Max.(mlm)
L0	4400	5500
M0	5500	6600
N0	6600	8730
P0	8730	11000

CP41B-RHS (100 degree)

Bin Code	Min.(mlm)	Max.(mlm)
L0	4400	5500
M0	5500	6600
N0	6600	8730
P0	8730	11000
Q0	11000	13200

ullet Tolerance of measurement of luminous flux is $\pm 15\%$

Amber

CP41B-ADS (40 degree)

Bin Code	Min.(mlm)	Max.(mlm)
L0	4400	5500
M0	5500	6600
N0	6600	8730
P0	8730	11000

CP41B-AFS/AHS (70/100 degree)

Bin Code	Min.(mlm)	Max.(mlm)
M0	5500	6600
N0	6600	8730
P0	8730	11000
Q0	11000	13200

COLOR BIN LIMIT ($I_F = 70 \text{ mA}$)

Red

Bin Code	Min.(nm)	Max.(nm)
RE	620	637

Amber

Bin Code	Min.(nm)	Max.(nm)
A2	584	587
A3	587	590
A4	590	593
A5	593	596
A6	596	599

ullet Tolerance of measurement of dominant wavelength is $\pm 1~\text{nm}$

VF BIN LIMIT ($I_F = 70 \text{ mA}$)

Red

Bin Code	Min.(V)	Max.(V)
23	2.0	2.2
24	2.2	2.4
25	2.4	2.6
26	2.6	2.8
27	2.8	3.0

• Tolerance of measurement of VF is ±0.05V.

Amber

Bin Code	Min.(V)	Max.(V)
23	2.0	2.2
24	2.2	2.4
25	2.4	2.6
26	2.6	2.8
27	2.8	3.0



ORDER CODE TABLE*

	Viewing		Luminous Flux (mlm)		Dominant Wavelength			
Color	Kit Number	Viewing Angle	Min.	Max.	Color Bin	Min. (nm)	Color Bin	Max. (nm)
Red	CP41B-RDS-CL0P0EE4	40	4400	11000	RE	620	RE	637
Red	CP41B-RDS-CM0P0EE4	40	5500	11000	RE	620	RE	637

		Viewing	Luminous	Luminous Flux (mlm)		Dominant Wavelength			
Color	Kit Number	Viewing Angle	Min.	Max.	Color Bin	Min. (nm)	Color Bin	Max. (nm)	
Red	CP41B-RFS-CL0P0EE4	70	4400	11000	RE	620	RE	637	
Red	CP41B-RFS-CM0P0EE4	70	5500	11000	RE	620	RE	637	
Red	CP41B-RFS-CN0P0EE4	70	6600	11000	RE	620	RE	637	

Color	Kit Number	Viewing Angle	Luminous Flux (mlm)		Dominant Wavelength			
			Min.	Max.	Color Bin	Min. (nm)	Color Bin	Max. (nm)
Red	CP41B-RHS-CL0Q0EE4	100	4400	13200	RE	620	RE	637
Red	CP41B-RHS-CM0Q0EE4	100	5500	13200	RE	620	RE	637
Red	CP41B-RHS-CN0Q0EE4	100	6600	13200	RE	620	RE	637

Color	Kit Number	Viewing Angle	Luminous Flux (mlm)		Dominant Wavelength			
			Min.	Max.	Color Bin	Min. (nm)	Color Bin	Max. (nm)
Amber	CP41B-ADS-CL0P0264	40	4400	11000	A2	584	A6	599
Amber	CP41B-ADS-CM0P0354	40	5500	11000	А3	587	A5	596
Amber	CP41B-ADS-CM0P0454	40	5500	11000	A4	590	A5	596

Color	Kit Number	Viewing Angle	Luminous Flux (mlm)		Dominant Wavelength			
			Min.	Max.	Color Bin	Min. (nm)	Color Bin	Max. (nm)
Amber	CP41B-AFS-CM0Q0264	70	5500	13200	A2	584	A6	599
Amber	CP41B-AFS-CN0Q0354	70	6600	13200	А3	587	A5	596
Amber	CP41B-AFS-CN0Q0454	70	6600	13200	A4	590	A5	596

Color	Kit Number	Viewing Angle	Luminous Flux (mlm)		Dominant Wavelength			
			Min.	Max.	Color Bin	Min. (nm)	Color Bin	Max. (nm)
Amber	CP41B-AHS-CM0Q0264	100	5500	13200	A2	584	A6	599
Amber	CP41B-AHS-CN0Q0354	100	6600	13200	А3	587	A5	596
Amber	CP41B-AHS-CN0Q0454	100	6600	13200	A4	590	A5	596

Notes:

- 1. The above kit numbers represent order codes which include multiple flux-bin and color-bin codes. Only one flux-bin code and one color-bin code will be shipped on each reel. And single flux-bin code, single color bin-codes will not be orderable.
- 2. Please refer to the "Cree LED Lamp Reliability Test Standards" document for reliability test conditions.
- 3. Please refer to the "Cree LED Lamp Soldering & Handling" document for information about how to use this LED product safely.

GRAPHS

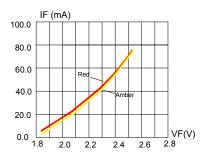


FIG.1 FORWARD CURRENT VS. FORWARD VOLTAGE.

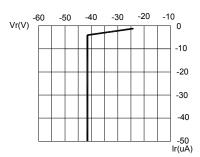
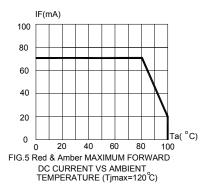


FIG.3 Red & Amber REVERSE CURRENT VS. REVERSE VOLTAGE.



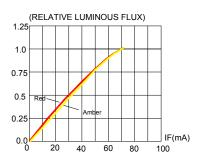


FIG.2 RELATIVE LUMINOUS FLUX VS. FORWARD CURRENT

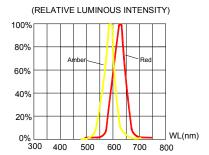
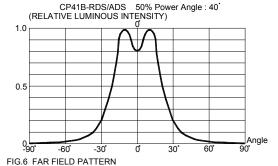


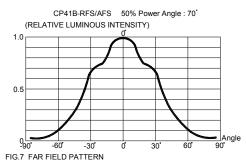
FIG.4 RELATIVE LUMINOUS INTENSITY VS. WAVELENGTH.

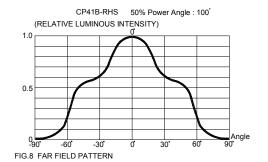


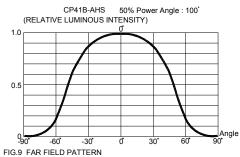
The above data are collected from statistical figures that do not necessarily correspond to the actual parameters of each single LED. Hence, these data will be changed without further notice.



GRAPHS







The above data are collected from statistical figures that do not necessarily correspond to the actual parameters of each single LED. Hence, these data will be changed without further notice.



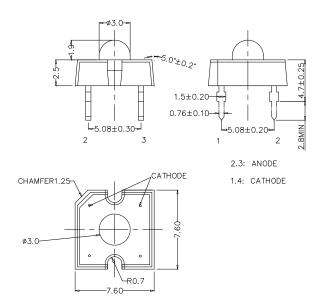
MECHANICAL DIMENSIONS

All dimensions are in mm. Tolerance is ± 0.25 mm unless otherwise noted.

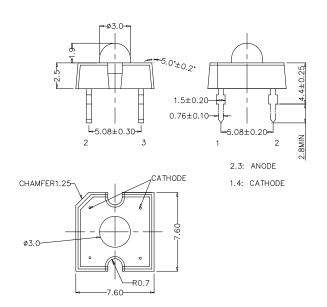
An epoxy meniscus extend about 1.5 mm down the leads.

All metal burr dimension is 0.2 mm max.

CP41B-RDS/ADS:



CP41B-RFS/AFS:



NOTES

RoHS Compliance

The levels of environmentally sensitive, persistent biologically toxic (PBT), persistent organic pollutants (POP), or otherwise restricted materials in this product are below the maximum concentration values (also referred to as the threshold limits) permitted for such substances, or are used in an exempted application, in accordance with EU Directive 2002/95/EC on the restriction of the use of certain hazardous substances in electrical and electronic equipment (RoHS), as amended through April 21, 2006.

Vision Advisory Claim

Users should be cautioned not to stare at the light of this LED product. The bright light can damage the eye.



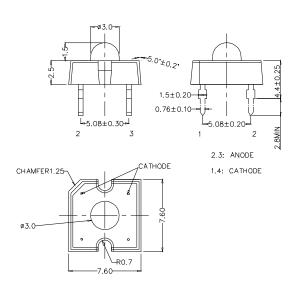
MECHANICAL DIMENSIONS

All dimensions are in mm. Tolerance is ± 0.25 mm unless otherwise noted.

An epoxy meniscus extend about 1.5 mm down the leads.

All metal burr dimension is 0.2 mm max.

CP41B-RHS/AHS:



NOTES

RoHS Compliance

The levels of environmentally sensitive, persistent biologically toxic (PBT), persistent organic pollutants (POP), or otherwise restricted materials in this product are below the maximum concentration values (also referred to as the threshold limits) permitted for such substances, or are used in an exempted application, in accordance with EU Directive 2002/95/EC on the restriction of the use of certain hazardous substances in electrical and electronic equipment (RoHS), as amended through April 21, 2006.

Vision Advisory Claim

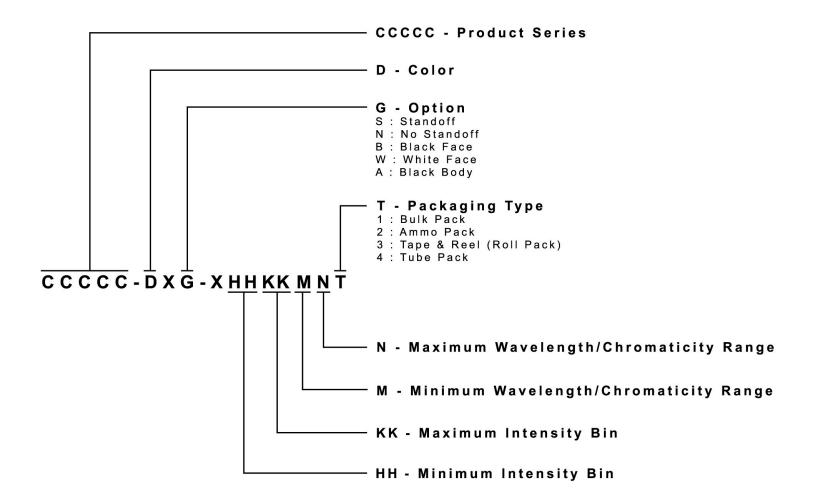
Users should be cautioned not to stare at the light of this LED product. The bright light can damage the eye.



KIT NUMBER SYSTEM

All dimensions in mm.Cree LED lamps are tested and sorted into performance bins. A bin is specified by ranges of color, forward voltage, and brightness. Sorted LEDs are packaged for shipping in various convenient options. Please refer to the "Cree LED Lamp Packaging Standard" document for more information about shipping and packaging options.

Cree LEDs are sold by order codes in combinations of bins called kits. Order codes are configured in the following manner:

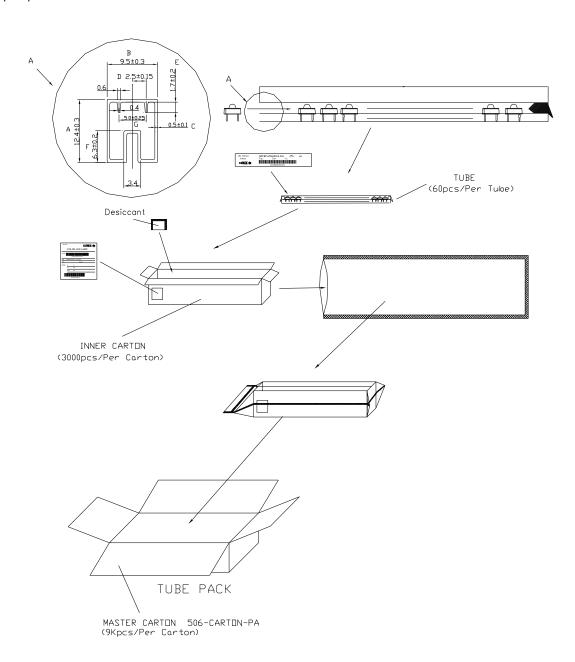




PACKAGING

Features:

- The LEDs are packed in cardboard boxes after packaging in normal or anti-electrostatic bags.
- Cardboard boxes will be used to protect the LEDs from mechanical shock during transportation.
- The boxes are not water resistant, and they must be kept away from water and moisture.
- The Tube Pack type of packaging.
- Max 60 pcs per tube.



Mouser Electronics

Authorized Distributor

Click to View Pricing, Inventory, Delivery & Lifecycle Information:

Cree LED:

 CP41B-RHS-CM0Q0EE4
 CP41B-RHS-CN0Q0EE4
 CP41B-ADS-CL0P0264
 CP41B-AFS-CM0Q0264
 CP41B-AHS-CM0Q0264
 CP41B-AHS-CM0Q0264
 CP41B-AFS-CM0Q0354
 CP41B-ADS-CM0P0454
 CP41B-AFS-CN0Q0354
 CP41B-AHS-CN0Q0354
 CP41B-AHS-CM0P0EE4
 CP41B-RFS-CM0P0EE4
 CP41B-RFS-CM0P0EE4
 CP41B-RFS-CN0Q0EE4